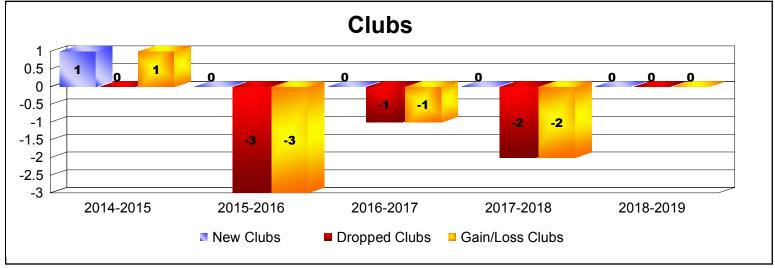
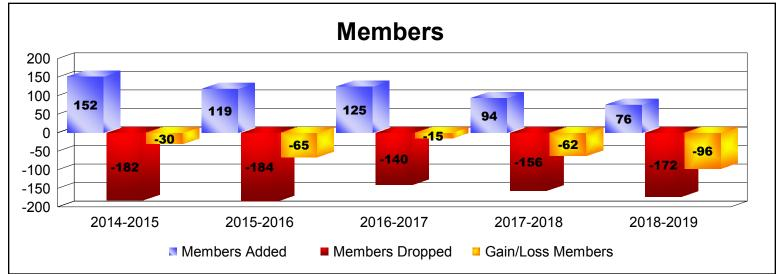
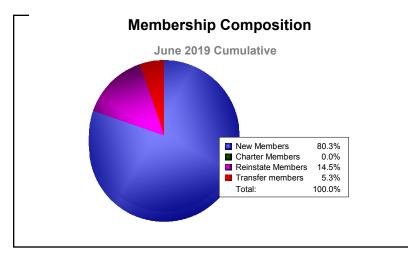
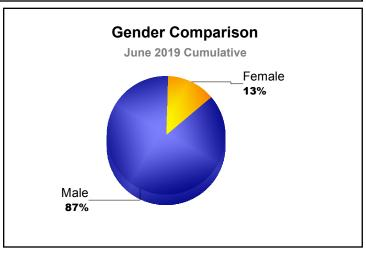
District 110AN As of June 2019 Cumulative

| Year | New Clubs | Dropped Clubs | Gain/ Loss Clubs | New Members | Charter Members | Reinstate Members | Transfer Members | Total Member Added | Total Members Dropped | Gain/ Loss Members |
|-----------|--------------|------------------|------------------------|----------------|--------------------|----------------------|---------------------|--------------------------|-----------------------------|--------------------------|
| 2014-2015 | 1 | 0 | 1 | 92 | 24 | 8 | 28 | 152 | -182 | -30 |
| 2015-2016 | 0 | -3 | -3 | 107 | 0 | 7 | 5 | 119 | -184 | -65 |
| 2016-2017 | 0 | -1 | -1 | 102 | 1 | 6 | 16 | 125 | -140 | -15 |
| 2017-2018 | 0 | -2 | -2 | 72 | 1 | 18 | 3 | 94 | -156 | -62 |
| 2018-2019 | 0 | 0 | 0 | 61 | 0 | 11 | 4 | 76 | -172 | -96 |
| Average | 0 | -1 | -1 | 87 | 5 | 10 | 11 | 113 | -167 | -54 |









MBR0065 Page 1 of 1 10/3/2019 3:08:15PM